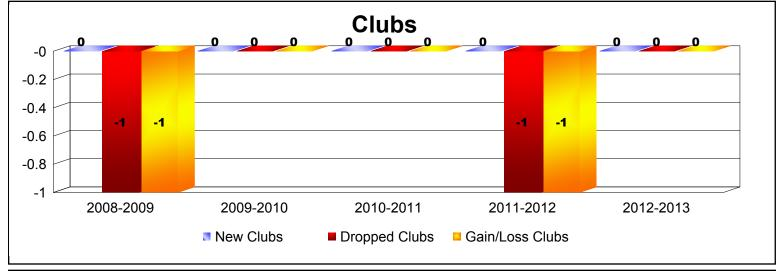
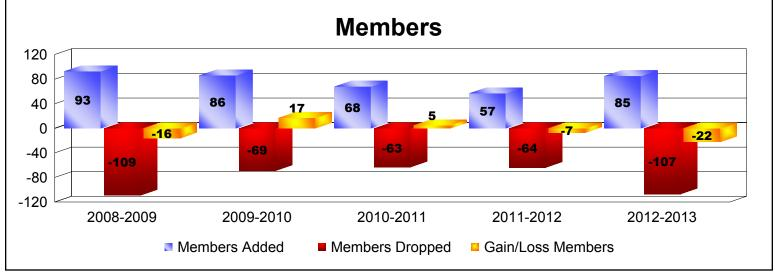
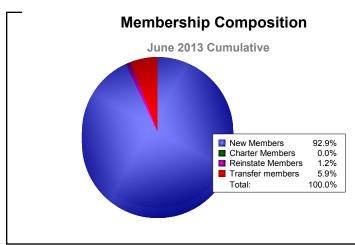
District 38 O

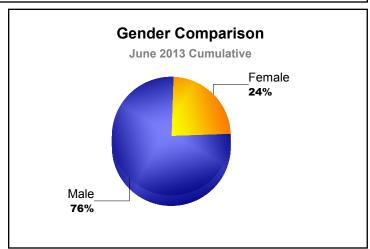
As of June 2013 Cumulative

Year	New Clubs	Dropped Clubs	Gain/ Loss Clubs	New Members	Charter Members	Reinstate Members	Transfer Members	Total Member Added	Total Members Dropped	Gain/ Loss Members
2008-2009	0	-1	-1	90	0	2	1	93	-109	-16
2009-2010	0	0	0	74	0	4	8	86	-69	17
2010-2011	0	0	0	67	0	0	1	68	-63	5
2011-2012	0	-1	-1	50	0	3	4	57	-64	-7
2012-2013	0	0	0	79	0	1	5	85	-107	-22
Average	0	0	0	72	0	2	4	78	-82	-5









MBR0065 Page 1 of 1 9/12/2013 11:20:34AM